
2024 Budget Presentation Parks, Recreation, and Facilities











Parks, Recreation, and Facilities Overview

> 7 staff members

Oversees the capital construction, operations, and maintenance of all City-owned:

Parks

> Trails

Boulevards

Recreational facilities

City properties



Parks, Recreation, and Facilities Overview

Planning and administrative duties include:

- Long range park planning
- > Drawing review of future proposed development
- Volunteer coordination
- Responding to resident inquiries



-

Parks, Recreation, and Facilities Overview


Coordinates and manages various capital projects annually, including:

Park builds and redesigns

> Installation of new playing fields and trails

Boardwalk improvements

Construction of facilities




Parks, Recreation, and Facilities Operating Expenses

	2023 Budget	2024	2025	2026	2027	202
ks, Recreation & Facilities						
Parks, Recreation & Facilities						
Parks Administration	473,070	626,544	572,602	631,375	644,491	659,3
Parks Fleet	27,442	25,903	23,983	24,472	24,971	25,4
Parks & Trails Maintenance	2,620,663	2,922,723	2,924,122	2,994,784	3,067,310	3,142,0
Natural Areas Management	161,544	175,474	179,266	183,002	186,298	189,6
Recreation Facilities	6,230,499	6,449,761	6,481,319	6,601,923	6,774,463	6,910,2
Boulevards - Parks	3,061,736	3,236,950	3,281,781	3,375,128	3,472,139	3,570,9
Cultural Services - Arts	2,800,819	148,336	154,722	161,122	168,500	174,9
Total Parks, Recreation & Facilities	15,375,773	13,585,691	13,617,795	13,971,806	14,338,172	14,672,6
Westshore Parks & Recreation						
Westshore Parks & Recreation	3,137,471	3,276,205	3,393,489	3,529,228	3,670,397	3,817,2
Total Westshore Parks & Recreation	3,137,471	3,276,205	3,393,489	3,529,228	3,670,397	3,817,2
Recreation Purchase of Service						
Recreation Purchase of Service	1,900,000		-	-	-	
Total Westshore Parks & Recreation	1,900,000	-	-	-	-	
Library Services						
Library Services		2,935,815	3,047,698	3,163,941	3,287,016	3,412,5
Total Library Services	-	2,935,815	3,047,698	3,163,941	3,287,016	3,412,5
al Parks, Recreation & Facilities	20,413,244	19,797,711	20,058,982	20,664.975	21,295,585	21,902,4

Parks, Recreation, and Facilities 2024 Capital Budget Highlights

- > Cy Jenkins boardwalk replacement
- Shade Sails at The Langford Station
- Porcher Park construction
- Glen Lake spray park relocation and renovation
- Langford Lake accessible dock construction
- > Tennis court upgrades at Centennial Park
- City Centre Park mini-golf carpet replacement
- Centennial Park batting cage construction



Parks, Recreation, and Facilities Parks, Recreation, and Trails Master Plan

Provides a framework for decisions related to park development and management

Ensures the community's vision for its park system is being achieved

> The planning process will involve extensive public engagement and consultation

Guided by Council's Strategic Plan, the Official Community Plan, and the Active Transportation Plan

Estimated completion: 2025



Questions / Discussion

Längford