
2024 Budget Presentation











Fiscal Services


Overview

> The Fiscal Services section of the Financial Plan includes three segments:

Bank charges and interest

Principal repayment

> Transfers to own funds and reserves




Fiscal Services Operating Expenses

	2023 Budget	2024	2025	2026	2027	2028
iscal Services						
Bank Charges & Interest						
Bank & Temp. Finance Charges	12,000	30,000	25,000	20,000	15,000	15,000
Bank Charges - Bylaw	-	500	500	500	500	500
Interest - Roads	422,731	1,334,331	1,324,331	1,309,331	1,309,331	1,309,331
Interest - Water	-	450,000	445,000	440,000	440,000	440,000
Interest - Facilities	-	577,419	577,419	577,419	577,419	577,419
Interest - Recreation Facilities	80,100	100,000	100,000	100,000	100,000	100,000
Total Bank Charges & Interest	514,831	2,492,250	2,472,250	2,447,250	2,442,250	2,442,250
Principal Repayment						
Principal -Roads	1,223,207	2,105,107	2,115,107	2,130,107	2,130,107	1,220,107
Principal - Water	-	425,000	430,000	435,000	435,000	435,000
Principal - Facilities	384,818	2,879,104	3,162,104	4,034,368	5,004,271	5,030,153
Principal - Recreation Facilities	219,900	200,000	200,000	200,000	200,000	200,000
Total Principal Repayment	1,827,925	5,609,211	5,907,211	6,799,475	7,769,378	6,885,260
Transfers to Own Funds & Reserves						
Transfer to Capital Fund		2,162,410	2,000,000	2,900,000	4,750,000	4,750,000
Transfer to General Amenity Reserve	103,803	-	-	-	-	
Transfer to Equipment Reserve	1,500,000	1,000,000	1,000,000	1,000,000	1,000,000	1,000,000
Transfer to Police Capital Reserve	70,000	100,000	100,000	100,000	100,000	100,000
Transfer to Capital Works Reserve	1,405,000	1,405,000	1,405,000	1,405,000	1,405,000	1,405,000
Total Transfers to Own Funds & Reserves	3,078,803	4,667,410	4,505,000	5,405,000	7,255,000	7,255,000
otal Fiscal Services	5,421,559	12,768,871	12,884,461	14,651,725	17,466,628	16,582,510

Finance **Overview**


> 7 staff members (including 2 approved in 2023 which impact the tax increase in 2024 for a partial year)

- Financial Plan (Budget)
- Principal Financial Reporting:
 - > Financial statements
 - Statement of Financial Information (SOFI)
 - Provincial reporting requirements
- Long-term financial planning
- Cash receipting
- Accounts Receivable (AR)



Finance **Overview**

- > Accounts Payable (AP)
- Property tax
- Payroll
- > Investments
- > Debt and reserve management
- Revenue collection
- Procurement
- Risk management and insurance



Information Technology (IT) **Overview**

> 5 staff members


> Maintains:

Network

> Applications

> Hardware/software

Procures/develops software to meet City needs



Information Technology (IT) **Overview**

> Systems:

> Maintains networks

Responsible for network security

Responsible for backups

> Maintains redundant server infrastructure

> Applications:

Maintains line of business applications

Evaluate business requirements

Helps implement vendor software

Develops new applications to support internal and external needs.




Information Technology (IT) **Overview**

Hardware/Help Desk:

Regularly refresh computer hardware

Supports day-to-day technical issues

Provision mobile devices and engages mobile carrier on technical and contract items



LANGFORD | Fiscal Services, Finance, Information Technology (IT), and Geographic Information System (GIS)

Geographic Information System (GIS) **Overview**

- > 5 staff members
- > Maintains corporate spatial data and applications
- Provides mapping and analysis
- > Develops mapping applications to fulfill business needs



LANGFORD | Fiscal Services, Finance, Information Technology (IT), and Geographic Information System (GIS)

Geographic Information System (GIS) **Overview**

Corporate Data:

Maintains parcel data and creates new addresses

Captures City asset inventory for asset management


Creates City street network and GIS layers (zoning, riparian, flood plain etc.)

> Maintains City ortho photos

> Applications:

> Maintains core GIS data for City permit management system and asset inventory systems

Creates interactive mapping applications (i.e. parks locater) map, infrastructure map)



Geographic Information System (GIS) **Overview**


Mapping and Analysis:

Creates maps for zoning & planning

> Helps design new City amenities

Performs spatial queries to help guide City policy

Utilizes drone imagery to assist in City projects



LANGFORD | Fiscal Services, Finance, Information Technology (IT), and Geographic Information System (GIS)

IT/GIS Key Line of Business Software

- Escribe agenda management
- SharePoint records management
- City View permitting, etc.
- CityWorks GIS and asset management
- Diamond/GP financials, property taxes, accounts payable, and payroll
- Papersave accounts payable processing, including approved internal controls
- Questica budgeting software
- Esri GIS/mapping



Fiscal Services, Finance, Information Technology (IT), and Geographic Information System (GIS)

IT/GIS 2024 Operating Budget Highlights

- SharePoint migration to online/new intranet
- > Ongoing 3D modelling of downtown core for future scenarios
- Permitting software modernization
- > Additional trail development at the Jordie Lunn Bike Park



General Government

Operating Expenses

	2023 Budget	2024	2025	2026	2027	202
eral Government						
Council						
Council - General	564,914	377,041	386,089	396,850	407,917	419,3
Council - Travel & Training	87,500	72,000	72,000	72,000	72,000	72,0
Council - Contingency	-	206,000	211,150	215,373	219,680	224,0
Council - Election Costs	-		-	80,000	-	
Total Council	652,414	655,041	669,239	764,223	699,597	715,3
General Government Administration						
General Government Administration	3,332,017	4,673,961	4,171,050	4,996,771	5,937,369	8,920,
Finance	1,138,788	1,231,566	1,533,394	1,607,392	1,653,915	1,699,
Common Services	1,022,544	1,337,710	1,351,600	1,279,361	1,309,342	1,336,
City Hall Equipment	27,030		-	-	-	
City Hall	345,716	435,125	451,965	465,731	479,823	491,8
Rental Properties	45,000	50,900	52,073	53,114	54,176	55,2
Total General Government Administration	5,911,095	7,729,262	7,560,082	8,402,369	9,434,625	12,503,
General Government - Other						
Network Administration	1,367,988	1,487,438	1,722,908	1,900,128	1,945,135	1,987,4
Records Management	415,243	587,973	657,985	676,138	695,867	716,
GIS and Mapping	647,357	718,634	737,679	753,861	782,099	797,0
Internet Services	1,457	-	-	-	-	
Database Management	291,568	298,169	307,115	318,929	325,817	335,5
Asset Management	57,222	53,581	54,920	58,619	57,139	58,2
Total General Government - Other	2,780,835	3,145,795	3,480,607	3,707,675	3,806,057	3,894,9
		44 530 000	44 700 000	40.074.007	40.040.070	47.440
al General Government	9,344,344	11,530,098	11,709,928	12,874,267	13,940,279	17,113,2

Questions / Discussion

Längford